Fund Managers' Report - Islamic

September 2023



Alfalah Asset Management Limited

(formerly Alfalah GHP Investment Management Limited)





S.No	Fund Name	Category	Risk Profile	Risk of Principal Erosion
1	Alfalah GHP Islamic Stock Fund	Shariah Compliant Equity Scheme	High	Principal at high risk
2	Alfalah GHP Islamic Dedicated Equity Fund	Shariah Compliant Dedicated Equity Scheme	High	Principal at high risk
3	Alfalah GHP Islamic Value Fund	Shariah Compliant Asset Allocation Scheme	High	Principal at high risk
4	Alfalah GHP Islamic Income Fund	Shariah Compliant Income Scheme	Medium	Principal at medium risk
5	Alfalah Islamic Rozana Amdani Fund	Shariah Compliant Money Market	Low	Principal at low risk
6	Alfalah Islamic Money Market Fund	Shariah Compliant Money Market	Low	Principal at low risk
7	Alfalah Islamic Stable Return Plan – I Fund	Fixed Rate / Return Scheme	Low	Principal at low risk
8	Alfalah GHP Islamic Prosperity Planning Fund	Islamic Fund of Fund Scheme		
i	Islamic Balanced Allocation Plan	Islamic Fund of Fund Scheme	Medium	Principal at medium risk
ii	Islamic Moderate Allocation Plan	Islamic Fund of Fund Scheme	Medium	Principal at medium risk
iii	Islamic Active Allocation Plan - II	Islamic Fund of Fund Scheme	High	Principal at high risk
iv	Islamic Capital Preservation Plan - IV	Islamic Fund of Fund Scheme	Medium	Principal at medium risk
9	Alfalah GHP Islamic Prosperity Planning Fund 2	Islamic Fund of Fund Scheme		
i	Islamic Capital Preservation Plan - VI	Islamic Fund of Fund Scheme	Medium	Principal at medium risk
ii	K Trade Islamic Plan -7	Islamic Fund of Fund Scheme	Low	Principal at Low risk
10	Alfalah GHP Islamic Pension Fund	Voluntary Islamic Pension Fund Scheme		
	a) Equity Sub Fund		High	Principal at high risk
	b) Debt Sub Fund		Medium	Principal at medium risk
	c) Money Market Sub Fund		Low	Principal at low risk
11	Islamic Sovereign Plan-I	Sovereign Income Scheme	Medium	Principal at Medium Risk

Alfalah Islamic Rozana Amdani Fund

Fund Stability Rating: "AA(f)" by PACRA 14-Apr-23 AMC Rating: "AM2++" by PACRA 31-Aug-23

Investment Objective

Basic Information

The objective of Alfalah Islamic Rozana Amdani Fund (AIRAF) is to provide competitive returns and to meet liquidity needs of investors by providing investors a daily dividend by investing in low risk and highly liquid Shari'ah Compliant money market instruments

Category: Islamic Money Market Fund Type: Open Ended Benchmark: Avg. 3 Mth Dep. Rates - 3 AA rated Islamic Banks provided by MUFAP Launch Date: September 18, 2020

Par Value: PKR 100 **Pricing:** Forward Day Sales Load: Up to 0.50% Risk Profile: Low

Management Fee**: Up to 0.75% per annum of the average net daily net assets of the scheme Min. Initial Investment: PKR 500/-Min. Subseq. Investment: PKR 100/-**Auditor:** A.F Ferguson & Co. Pakistan **Listing:** Pakistan Stock Exchange Dealing Days: Monday - Friday

Leverage: Nil

Cut-off Time: 9:00 am - 4:00 pm

Investment Committee Khaldoon Bin Latif Chief Executive Officer Ayub Khuhro Chief Investment Officer Noman Soomro Chief Operating Officer Shariq Mukhtar Hashmi Chief Compliance Officer Muddasir Ahmed Shaikh Head of Equities Head of Fixed Income Mustafa Kamal Shams-ud-din Shah, CFA, FCCA **Head of Research Head of Risk Omar Mukhtar**

Salman Jawaid Fund Manager Fixed Income Funds Anil Kumar Jr. Fund Manager Equity Funds

Asset Alloc	ation (as % (of Tota	ıl Asse	ets)									
90					<i>F</i>	August		eptemb	er					
10 10 10 10 10 10 10 10 10 10	56.4 55.3 6.2		15.9				9.6	13.4						2.0
Cash 0	Plac. with Banks/DFIs	Plac. with NBFCs	Bai Muajjal	Rev. Repo ag. GS	Rev. Repo ag. other Secs.	Govt. Backed/ Gov. Guar.	Musharakah	Short term Sukuk	PIBs	T-Bills	CPs	MTS	Spread Trans.	Others

Amount invested by fund of funds is Rs. 0 million subtracted from total



Fund Statistics	
Fund Size (PkR mn; as on Sep 30, 2023):	32,030.0
Fund size including fund of fund schemes (PkR mn)	32,030.0
NAV (PkR):	100.00
Wtd. Average Maturity (Days):	21.14
Total Expense Ratio(YTD)*	1.09%
Total Expense Ratio(Month)	1.08%

Since Inception Return			4.79%	13.85%
YTD			8.35%	20.51%
Month (Sep 2023)			8.99%	20.28%
Credit Quality (as % of Total Assets)			
Govt. Securities (Rated AAA)	0.00%	A+		0.00%
Govt. Guaranteed (Rated AAA)	0.00%	A		0.00%
AAA	54.05%	A-		0.00%
AA+	16.08%	BBB+		0.00%

Below IG

27.90%

AA-	0.00%	NR/UR	2.00%
TFC/Sukuk Holdings (% of	Total Assets)		
LEPCL-Short Term Sukuk X	II-{15-08-2023}-{15	5-02-2024}	3.11%
LEPCL-Short Term Sukuk X	-{28-04-2023}-{28-1	L 0-2023 }	2.80%
LEPCL-Short Term Sukuk X	III-{2 <mark>7-09-2023</mark> }-{2	7-03-2024}	2.33%
KEL-Short Term Sukuk XVI	-{11-04-2023}-{11-1	L 0-2023 }	1.73%
KEL-Short Term Sukuk XVI	I-{18-05-2023}-{17-	11-2023	1.55%
HUBC-PP Short Tem Sukuk	-{18-05-2023}-{17-1	1-2023}	0.93%
K-Electric STS 18 09082023	3		0.52%
LEPCL-Short Term Sukuk X	-{13-06-2023}-{13-1	L 2-2023 }	0.47%

Details of Non-C	Details of Non-Compliant Investments												
					Value before		Provisioning		Value after		% Gross		% Net
Name			Туре		Provisioning		Held, if any		Provisioning		Assets		Assets
Monthly Returns	S												
	Sep-22	Oct-22	Nov-22	Dec-22	Jan-23	Feb-23	Mar-23	Apr-23	May-23	Jun-23	Jul-23	Aug-23	Sep-23
AIRAF	14.73%	14.10%	14.25%	15.12%	14.31%	15.51%	16.83%	18.59%	19.26%	19.71%	20.01%	20.20%	20.28%
ВМ	5.77%	5.93%	6.29%	6.44%	6.55%	6.38%	6.38%	6.41%	6.75%	7.16%	7.52%	8.54%	8.99%

AA

Fund Performance

Dispute Resolution/Complaint Handling

"Investors may lodge their complaints to our Investor Services Department through any of the following options where our dedicated staff is available to provide assistance: Call us at (+92-21) 111 090 090, Email us at complaint@alfalahamc.com, Contact us at 0300-0707417 or submit through our website https://www.alfalahamc.com/complain. In case your concerns are not settled or resolved, you may lodge your complaint with SECP at the link https://sdms.secp.gov.pk/. Please note that SECP will entertain only those complaints which were at first directly requested to be redressed by us and were not resolved as per investor satisfaction."

This publication is for informational purposes only and nothing herein should be construed as a solicitation, recommendation or an offer to buy or sell any fund. All investments in mutual funds are subject to market risks. Past performance is not necessarily indicative of future results. Please read the Offering Document to understand the investment policies and risks involved. All returns are calculated assuming reinvested dividends. Performance data does not include the cost incurred directly by an investor in the form of sales load etc.

Selling & marketing expense - for the period ended September, 2023, PKR Mn 8.634

MUFAP's Recommended Format



AIRAF

0.00%

^{*} This include 0.1534% representing government levy and SECP Fee.

^{**} Management fee of the fund has been amended from Aug 25, 2022 through 2nd supplemental OD with consent of the trustee

^{***}Actual Management fee charged: 0.55% of net assets

Alfalah Islamic Money Market Fund

Fund Stability Rating: Not Yet Rated AMC Rating: "AM2++" by PACRA 31-Aug-23

Investment Objective

The investment objective of the Fund is to generate regular and stable returns by investing primarily in Shariah Compliant Banks and windows of conventional Banks and any other Shariah compliant money market instruments.

Basic Information

Risk Profile: Low

Category: Shariah Compliant Money Market

Fund Type: Open Ended

Benchmark: Three (3) months average deposit rates of three (3) AA rated Islamic Banks or Islamic windows of Conventional

Banks as selected by MUFAP Launch Date: April 14, 2023 Par Value: PKR 100 Pricing: Forward Day Sales Load: upto 2.00% Min. Initial Investment: PKR 500/-Min. Subseq. Investment: PKR 100/-Auditor: A.F Ferguson & Co. Pakistan Listing: Pakistan Stock Exchange Dealing Days: Monday - Friday Cut-off Time: 9:00 am - 4:00 pm

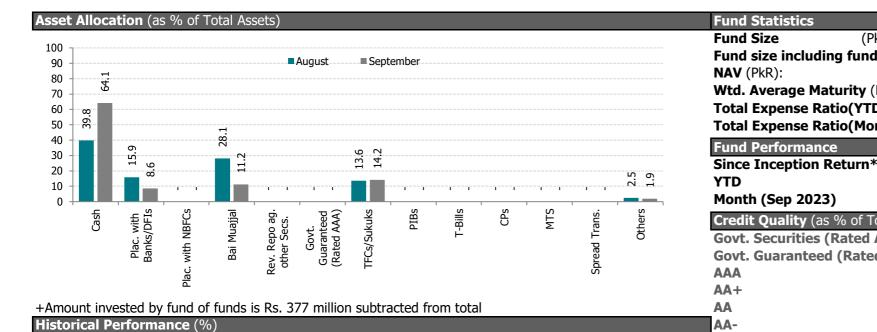
Management Fee*** upto. 1%

Leverage: Nil

Investment Committee

Khaldoon Bin Latif
Ayub Khuhro
Chief Investment Officer
Chief Investment Officer
Chief Operating Officer
Chief Compliance Officer
Chief Compliance Officer
Chief Compliance Officer
Head of Equities
Head of Fixed Income
Chief Compliance Officer
Head of Fixed Income
Head of Research
Head of Risk

Salman Jawaid Fund Manager Fixed Income Funds
Anil Kumar Jr. Fund Manager Equity Funds



Fund Performance	ВМ	AIMMF
Total Expense Ratio(Month)		0.94%
Total Expense Ratio(YTD)**		1.12%
Wtd. Average Maturity (Days):		16.53
NAV (PkR):		102.90
Fund size including fund of fund schemes (PkR mn)		15,056
Fund Size (PkR mn; as on Sep 30, 2023):		14,679

7.56%

8.35%

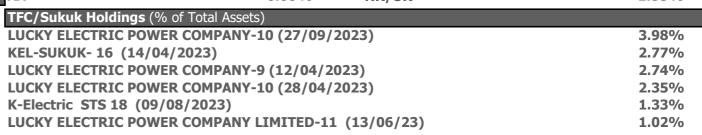
8.99%

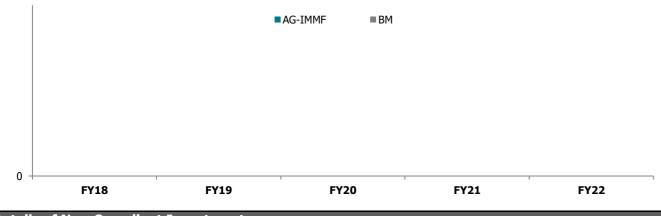
20.64%

20.43%

20.29%

Credit Quality (as % of Total Assets)											
Govt. Securities (Rated AAA)	0.00%	A+	0.00%								
Govt. Guaranteed (Rated AAA)	0.00%	A	0.00%								
AAA	36.81%	A-	0.00%								
AA+	18.94%	BBB+	0.00%								
AA	42.36%	Below IG	0.00%								
AA-	0.00%	NR/UR	1.88%								





Details of Non-Compliant Investment	nents					
Name	Туре	Value before	Provisioning	Value after	% Gross	% Net
Nume	Турс	Provisioning	Held, if any	Provisioning	Assets	Assets

Monthly Ret	turns												
	Sep-22	Oct-22	Nov-22	Dec-22	Jan-23	Feb-23	Mar-23	Apr-23	May-23	Jun-23	Jul-23	Aug-23	Sep-23
AIMMF	-	-	-	-	-	-	-	20.22%	19.40%	19.52%	19.91%	20.06%	20.29%
ВМ	-	-	-	-	-	-	-	6.41%	6.75%	7.16%	7.52%	8.54%	8.99%

Dispute Resolution/Complaint Handling

"Investors may lodge their complaints to our Investor Services Department through any of the following options where our dedicated staff is available to provide assistance: Call us at (+92-21) 111 090 090, Email us at complaint@alfalahamc.com, Contact us at 0300-0707417 or submit through our website https://www.alfalahamc.com/complain. In case your concerns are not settled or resolved, you may lodge your complaint with SECP at the link https://sdms.secp.gov.pk/. Please note that SECP will entertain only those complaints which were at first directly requested to be redressed by us and were not resolved as per investor satisfaction."

Disclaimer



^{*} Since Inception return is calculated on Compound Annual Growth Rate (CAGR)

^{**} This include 0.1766% representing government levy and SECP Fee.

^{***}Actual Management fee charged: 0.75% of net assets

^{****}Due to reduction in Net Assets

Alfalah Islamic Stable Return Plan - I Fund

Fund Stability Rating: Not Yet Rated AMC Rating: "AM2++" by PACRA 31-Aug-23

Investment Objective

The investment objective of the Fund is to provide promised return to unit holders at maturity by investing in authorized investable avenues.

Basic Information of the plan

Category: FIxed Rate / Return Scheme. Fund Type: Open Ended

Benchmark: Three (3) months average deposit rates of three (3) AA rated Islamic Banks or Islamic windows of Conventional

Banks as selected by MUFAP Launch Date: June 07, 2023 Par Value: PKR 100 Pricing: Forward Day Sales Load: upto 0% Risk Profile: Low Management Fee*** upto. 1%
Min. Initial Investment: PKR 500/Min. Subseq. Investment: PKR 0/Auditor: A.F Ferguson & Co. Pakistan
Listing: Pakistan Stock Exchange

Dealing Days: Monday - Friday Cut-off Time: 9:00 am - 4:00 pm

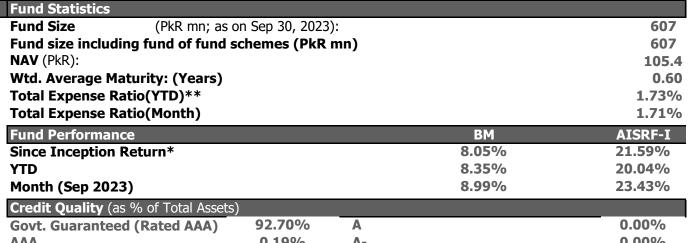
Leverage: Nil

Investment Committee

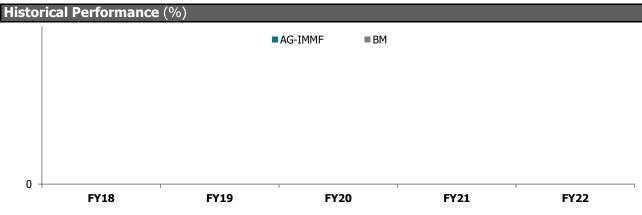
Khaldoon Bin Latif Chief Executive Officer Ayub Khuhro Chief Investment Officer Noman Soomro Chief Operating Officer Shariq Mukhtar Hashmi Chief Compliance Officer Head of Equities Muddasir Ahmed Shaikh Mustafa Kamal Head of Fixed Income Shams-ud-din Shah, CFA, FCCA Head of Research Omar Mukhtar Head of Risk

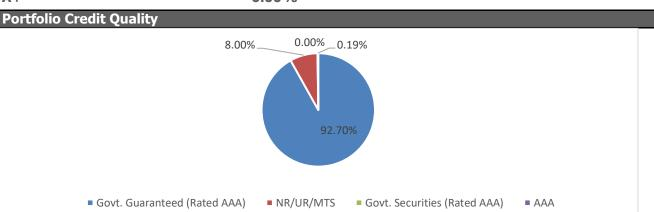
Salman Jawaid Fund Manager Fixed Income Funds
Anil Kumar Jr. Fund Manager Equity Funds

Asset Allocation (as % of Total Assets) 93.54 92.1 100 90 80 70 60 50 40 30 20 6.098.0 10 0.37 0.2 Plac. with Banks/DFIs Bai Muajjal Rev. Repo ag. other Secs. Govt. Guaranteed (Rated AAA) PIBs Others CPsFFCs/Sukuks with NBFCs +Amount invested by fund of funds is Rs. 0 million subtracted from total



AAA 0.19% A-0.00% 0.00% BBB+ 0.00% AA+ AA 0.00% **Below IG** 0.00% AA-0.00% NR/UR 8.00% A+ 0.00%





Details of No	Details of Non-Compliant Investments												
Name			Туре		Value before	alue before Prov			Value after		% Gross		% Net
			.,,,		Provisioning		Held, if any	eld, if any Provisioning			Assets		Assets
W D .													
Monthly Ret	urns												
	Sep-22	Oct-22	Nov-22	Dec-22	Jan-23	Feb-23	Mar-23	Apr-23	May-23	Jun-23	Jul-23	Aug-23	Sep-23
AISRF-I	-	-	-	-	-	-	-	-	-	26.43%	15.85%	19.99%	23.43%
ВМ	-	-	-	-	-	-	-	-	-	7.16%	7.52%	8.54%	8.99%

Dispute Resolution/Complaint Handling

"Investors may lodge their complaints to our Investor Services Department through any of the following options where our dedicated staff is available to provide assistance: Call us at (+92-21) 111 090 090, Email us at complaint@alfalahamc.com, Contact us at 0300-0707417 or submit through our website https://www.alfalahamc.com/complain. In case your concerns are not settled or resolved, you may lodge your complaint with SECP at the link https://sdms.secp.gov.pk/. Please note that SECP will entertain only those complaints which were at first directly requested to be redressed by us and were not resolved as per investor satisfaction."

Disclaimer



^{*} Since Inception return is calculated on Compound Annual Growth Rate (CAGR)

^{**} This include 0.1569% representing government levy and SECP Fee.

^{***}Actual Management fee charged: 1.00% of net assets

Alfalah GHP Islamic Income Fund

Fund Stability Rating: "AA-(f)" by PACRA 13-Apr-23 AMC Rating: "AM2++" by PACRA 31-Aug-23

Investment Objective

The investment objective of Alfalah GHP Islamic Income Fund (AGIIF) is to minimize risk, construct a liquid portfolio of shariah approved fixed income investments and provide competitive returns to the Unit Holders. The management team shall ensure the active implementation of prudent investment practices, the highest professional standards and compliance with applicable laws.

Basic Information

Category: Islamic Income Scheme Fund Type: Open Ended

Benchmark: Six (6) months average deposit rates of three (3) A rated schedule Islamic Banks or Islamic windows of Conventional Banks as selected by MUFAP Launch Date: December 3, 2009

Par Value: PKR 100 Pricing: Forward Day Sales Load: 1.00% Risk Profile: Medium **Management Fee***** upto. 10% of the Gross Earnings subject to a minimum fee of 0.25% of average daily Net Assets and maximum fee of 1.5% of average Annual Net Assets..

Min. Initial Investment: PKR 500/-

Auditor: EY Ford Rhodes Listing: Pakistan Stock Exchange Dealing Days: Monday - Friday Cut-off Time: 9:00 am - 4:00 pm

Leverage: Nil

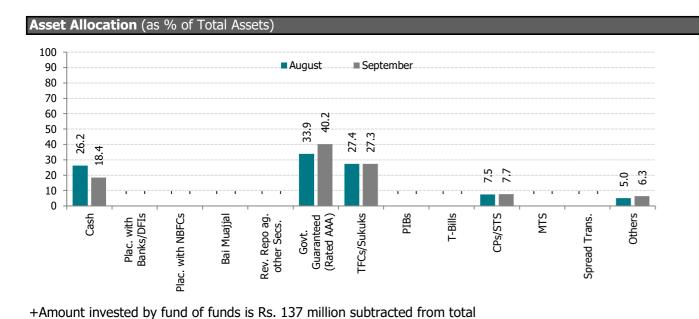
Investment Committee


Since Inception Return*

YTD

Khaldoon Bin Latif **Chief Executive Officer** Ayub Khuhro **Chief Investment Officer Chief Operating Officer Noman Soomro** Shariq Mukhtar Hashmi **Chief Compliance Officer Muddasir Ahmed Shaikh Head of Equities** Mustafa Kamal **Head of Fixed Income** Shams-ud-din Shah, CFA, FCCA **Head of Research Omar Mukhtar Head of Risk**

Salman Jawaid Fund Manager Fixed Income Funds
Anil Kumar Jr. Fund Manager Equity Funds





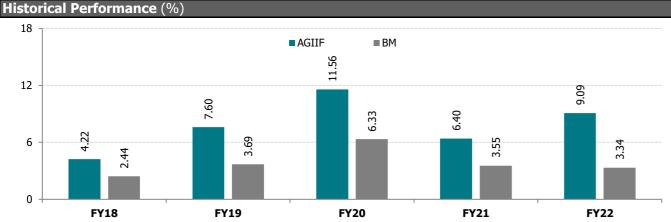
5.57%

7.60%

8.26%

20.67%

Month (Sep 2023)		7.87%	21.07%								
Credit Quality (as % of Total Assets)											
Govt. Guaranteed (Rated AAA)	40.25%	Α		1.05%							
AAA	22.70%	A-		0.00%							
AA+	4.62%	BBB+		0.00%							
AA	8.61%	Below IG		0.00%							
AA-	9.77%	NR/UR		6.35%							
A+	6.66%										



TFC/Sukuk Holdings (% of Total Assets)	
DIB-Sukuk-{02-12-2022}	9.73%
MEBL-TEIR - II SUKUK-{09-01-2020}	6.91%
ABHI (PRIVATE) LIMITED - {11-05-2023}	6.56%
Mughal-SUKUK-{02-03-2021}	6.56%
Pakistan Energy Sukuk - II	5.03%
KEL-SUKUK-{03-08-2020}	2.06%
Engro Powergen Thar-SUKUK-{02-08-2019}	1.05%
HPHL-SUKUK-{12-11-2020}	1.05%

Details of N	Details of Non-Compliant Investments****												
Name			Туре		Value before Provisioning		Provisioning Held, if any		Value after Provisioning		% Gross Assets		% Net Assets
					FIOVISIONING		riciu, ii dily		FIOVISIONING		ASSELS		ASSELS
Monthly Ret	turns												
	Sep-22	Oct-22	Nov-22	Dec-22	Jan-23	Feb-23	Mar-23	Apr-23	May-23	Jun-23	Jul-23	Aug-23	Sep-23
AGIIF	13.11%	12.92%	8.81%	13.41%	13.50%	13.35%	15.69%	16.92%	16.61%	20.94%	19.43%	20.47%	21.07%
BM	4.98%	5.64%	6.06%	6.57%	6.76%	6.84%	6.67%	6.60%	6.50%	7.08%	7.14%	7.80%	7.87%

Dispute Resolution/Complaint Handling

"Investors may lodge their complaints to our Investor Services Department through any of the following options where our dedicated staff is available to provide assistance: Call us at (+92-21) 111 090 090, Email us at complaint@alfalahamc.com, Contact us at 0300-0707417 or submit through our website https://www.alfalahamc.com/complain. In case your concerns are not settled or resolved, you may lodge your complaint with SECP at the link https://sdms.secp.gov.pk/. Please note that SECP will entertain only those complaints which were at first directly requested to be redressed by us and were not resolved as per investor satisfaction."

Disclaimer



^{*} Since Inception return is calculated on Compound Annual Growth Rate (CAGR)

^{**} This include 0.2273% representing government levy and SECP Fee.

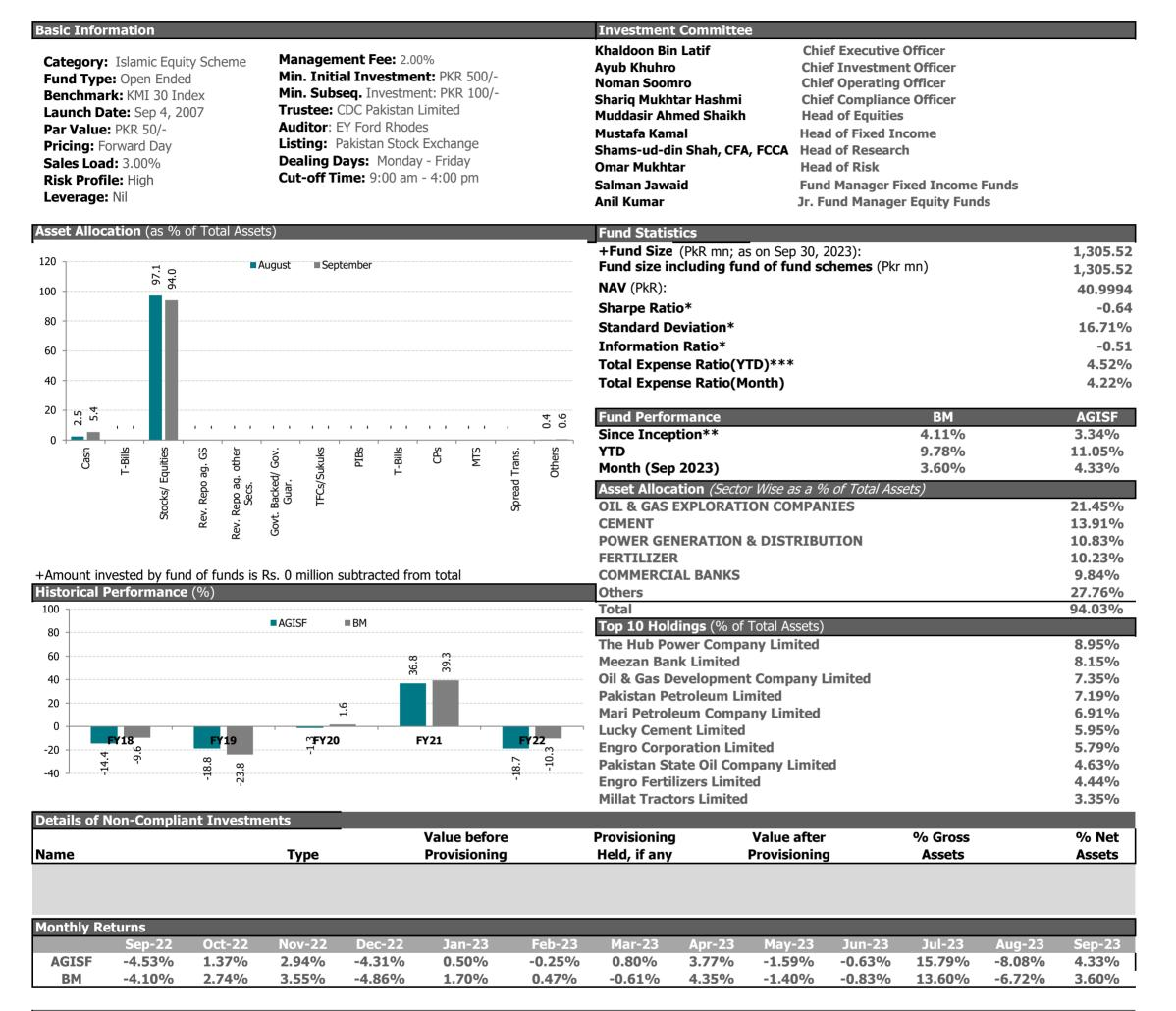
^{***}Actual Management fee charged: 1.10% of net assets

Alfalah GHP Islamic Stock Fund

AMC Rating: "AM2++" by PACRA 31-Aug-23

Investment Objective

Alfalah GHP Islamic Stock Fund (AGISF) is an Open Ended Shariah Compliant Islamic Equity Fund; The investment objective of the Fund is to achieve long term capital growth by investing primarily in shariah compliant equity securities.

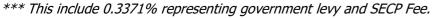


Dispute Resolution/Complaint Handling

Investors may lodge their complaints to our Investor Services Department through any of the following options where our dedicated staff is available to provide assistance: Call us at (+92-21) 111 090 090, Email us at complaint@alfalahamc.com, Contact us at 0300-0707417 or submit through our website https://www.alfalahamc.com/complain. In case your concerns are not settled or resolved, you may lodge your complaint with SECP at the link https://sdms.secp.gov.pk/. Please note that SECP will entertain only those complaints which were at first directly requested to be redressed by us and were not resolved as per investor satisfaction.

Disclaimer

^{**} Since Inception return is calculated on Compound Annual Growth Rate (CAGR) and has been calculated from 4th May 2015 when benchmark was amended to KMI30 return from 50% KMI - 30 return and 50% Islamic bank profit rate





^{*} Calculated on 12-month trailing data.

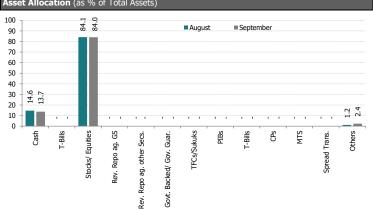
Alfalah GHP Islamic Dedicated Equity Fund

AMC Rating: "AM2++" by PACRA 31-Aug-23

Investment Objective

Alfalah GHP Islamic Dedicated Equity Fund (AGIDEF) is an Open-end Shariah Compliant Islamic Equity Fund. The objective of AGIDEF is to provide other 'Fund of Funds' Schemes an avenue for investing in Shariah Compliant Equities.

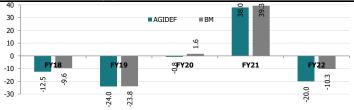
Basic Information Investment Committee Khaldoon Bin Latif Chief Executive Officer Ayub Khuhro Chief Investment Officer Category: Islamic Equity Scheme Management Fee: 2% Fund Type: Open Ended **Chief Operating Officer** Min. Initial Investment: PKR 10,000/-**Noman Soomro** Shariq Mukhtar Hashmi Chief Compliance Officer Benchmark: KMI 30 Index Min. Subseq. Investment: PKR 500/-**Muddasir Ahmed Shaikh Head of Equities** Launch Date: May 23, 2017 Trustee: CDC Pakistan Limited Mustafa Kamal **Head of Fixed Income** Par Value: PKR 100/-Auditor: AF Ferguson & Co. Pakistan Shams-ud-din Shah, CFA, FCCA Head of Research Pricing: Forward Day Listing: Pakistan Stock Exchange Head of Risk **Omar Mukhtar** Sales Load*: 1.50% Dealing Days: Monday - Friday Risk profile: High Cut-off Time: 9:00 am - 4:00 pm Salman Jawaid **Fund Manager Fixed Income Funds Anil Kumar** Jr. Fund Manager Equity Funds Leverage: Nil Asset Allocation (as % of Total As



Fund Statistics		
Fund Size PKR mn (Sep 2023)		52.69
Fund Size including fund of funds (Pkr mn)***		114.76
NAV (PkR):		69.3416
Sharpe Ratio		-0.78
Information Ratio		-1.12
Standard Deviation		16.24%
Total Expense Ratio(YTD)**		4.18%
Total Expense Ratio(Month)		3.50%
Fund Performance	RM	AGIDEE

ruliu Perioriliance	DIT	AGIDEF
Since Inception	-2.14%	-4.02%
YTD	9.78%	9.89%
Month (Sep 2023)	3.60%	3.70%
Asset Allocation (Sector Wise as a % of Total Assets)		
OIL & GAS EXPLORATION COMPANIES		21.96%
COMMERCIAL BANKS		11.58%
FERTILIZER		11.18%
POWER GENERATION & DISTRIBUTION		10.14%
CEMENT		8.36%
Others		20.75%
Total		83.95%

+ Amount invested by fund of funds is Rs. 1// million subtracted from total
Historical Performance (%)
40



Top 10 Holdings (% of Total Assets)	
Meezan Bank Limited	10.28%
Oil & Gas Development Company Limited	9.27%
The Hub Power Company Limited	8.91%
Pakistan Petroleum Limited	8.54%
Engro Corporation Limited	6.30%
Engro Fertilizers Limited	4.88%
Tariq Glass Industries Limited	4.32%
Mari Petroleum Company Limited	4.15%
Lucky Cement Limited	4.00%
Pakistan State Oil Company Limited	3.39%

-		Value before	Provisioning	Value after	% Gross	% Net
Name	Туре	Provisioning	Held, if any	Provisioning	Assets	Assets

Monthly Returns													
	Sep-22	Oct-22	Nov-22	Dec-22	Jan-23	Feb-23	Mar-23	Apr-23	May-23	Jun-23	Jul-23	Aug-23	Sep-23
AGIDEF	-4.78%	2.41%	2.13%	-4.46%	-0.05%	-0.77%	0.60%	3.84%	-1.38%	-1.38%	14.57%	-7.51%	3.70%
BM	-4.10%	2.74%	3.55%	-4.86%	1.70%	0.47%	-0.61%	4.35%	-1.40%	-0.83%	13.60%	-6.72%	3.60%

Dispute Resolution/Complaint Handling

Investors may lodge their complaints to our Investor Services Department through any of the following options where our dedicated staff is available to provide assistance: Call us at (+92-21) 111 090 090, Email us at complaint@alfalahamc.com, Contact us at 0300-0707417 or submit through our website https://www.alfalahamc.com/complain. In case your concerns are not settled or resolved, you may lodge your complaint with SECP at the link https://sdms.secp.gov.pk/. Please note that SECP will entertain only those complaints which were at first directly requested to be redressed by us and were not resolved as per investor satisfaction.

Disclaime



^{*} Management Company may waive the Front-end Load fully or partially at its own discretion to any investor

^{**} This include 0.4363% representing government levy and SECP Fee.

Alfalah GHP Islamic Value Fund

AMC Rating: "AM2++" by PACRA 31-Aug-23

Investment Objective

Alfalah GHP Islamic Value Fund (AGIVF) is an Open-end Shariah Compliant Islamic Asset Allocation Fund. The objective of AGIVF is to earn a potentially high return through allocation of assets between Shari'ah Compliant Equity Instruments, Shari'ah Compliant Fixed Income Instruments and any other Shari'ah Compliant instrument as permitted by the SECP and Shari'ah

Basic Information
Category: Shariah Comp. Asset Alloc.

Scheme

Fund Type: Open Ended

Benchmark: KMI 30 Index and Six (6) months average deposit rates of three (3) A rated Scheduled Islamic Banks or Islamic Banking windows of Conventional Banks as selected by MUFAP on the basis of actual proportion held by the scheme

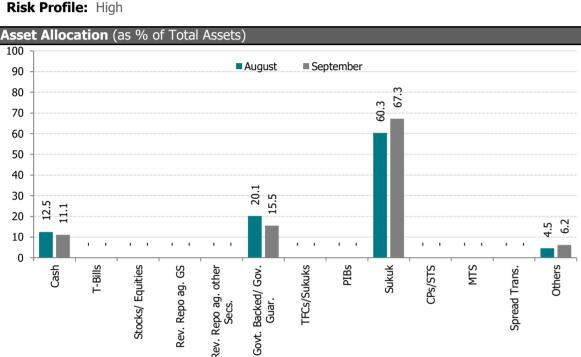
Launch Date: October 12, 2017 Par Value: PKR 100/-Pricing: Forward Day

Sales Load: 0.75% Risk Profile: High

Investment Committee

Khaldoon Bin Latif Chief Executive Officer Ayub Khuhro Chief Investment Officer Chief Operating Officer Noman Soomro Chief Compliance Officer Shariq Mukhtar Hashmi Muddasir Ahmed Shaikh Head of Equities Mustafa Kamal Head of Fixed Income Shams-ud-din Shah, CFA, FCCA **Head of Research Omar Mukhtar Head of Risk**

Salman Jawaid Fund Manager Fixed Income Funds
Anil Kumar Jr. Fund Manager Equity Funds



Leverage: Nil

Management Fee: 0.15%

Trustee: CDC Pakistan Limited

Min. Initial Investment: PKR 500/-


Min. Subseq. Investment: PKR 100/-

Auditor: AF Ferguson & Co. Pakistan

Listing: Pakistan Stock Exchange

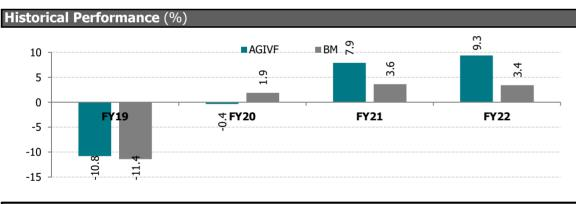
Cut-off Time: 9:00 am - 4:00 pm

Dealing Days: Monday - Friday



YTD	1.27%	5.89%
Month (Sep 2023)	0.65%	1.96%
Asset Allocation (Sector Wise as a % of Total A	(Issets)	
Commercial Banks		36.86%
Power Generation & Distribution		21.28%
Pharmaceuticals		5.92%
Engineering		3.19%

 $\boldsymbol{+}$ Amount invested by fund of funds is Rs. 0 million subtracted from total



Top 10 Holdings (% of Total Assets)	
MEEZAN BANK LTD-ADDITIONAL TIER I	15.69%
K-ELECTRIC LTD SUKUK (03-08-20)	13.37%
DIBP/Sukuk Tier 1/122118	10.93%
BIPL/Sukuk Tier 1/010520	8.62%
OBS AGP (PVT) LTD SUKUK (15-07-21)	5.92%
CRESCENT STEEL AND ALLIED PRODUCST LTD SUKUK (11-10-	3.19%
THE HUB POWER COMPANY LTD SUKUK (19-03-20)	2.84%
HUBC-PP Short Tem Sukuk-{18-05-2023}-{17-11-2023}	2.43%
K-ELECTRIC LTD SUKUK (23-11-22)	2.29%
Bank Islami ADT1 Ehad Sukuk II	1.62%

Details of Non-Compliant Investments

Monthly Re	eturns												
	Sep-22	Oct-22	Nov-22	Dec-22	Jan-23	Feb-23	Mar-23	Apr-23	May-23	Jun-23	Jul-23	Aug-23	Sep-23
AGIVF	1.38%	1.24%	0.98%	1.23%	1.26%	0.99%	1.74%	1.34%	1.90%	1.91%	1.88%	1.94%	1.96%
ВМ	0.41%	0.48%	0.50%	0.56%	0.58%	0.53%	0.57%	0.54%	0.55%	0.58%	0.60%	0.66%	0.65%

Total

Dispute Resolution/Complaint Handling

Investors may lodge their complaints to our Investor Services Department through any of the following options where our dedicated staff is available to provide assistance: Call us at (+92-21) 111 090 090, Email us at complaint@alfalahamc.com, Contact us at 0300-0707417 or submit through our website https://www.alfalahamc.com/complain. In case your concerns are not settled or resolved, you may lodge your complaint with SECP at the link https://sdms.secp.gov.pk/. Please note that SECP will entertain only those complaints which were at first directly requested to be redressed by us and were not resolved as per investor satisfaction.

Disclaimer

This publication is for informational purposes only and nothing herein should be construed as a solicitation, recommendation or an offer to buy or sell any fund. All investments in mutual funds are subject to market risks. Past performance is not necessarily indicative of future results. Please read the Offering Document to understand the investment policies and risks involved. All returns are calculated assuming reinvested dividends. Performance data does not include the cost incurred directly by an investor in the form of sales load etc.



67.25%

^{*} Calculated on 12-month trailing data.

^{**} This include 0.0386% representing government levy and SECP Fee.

Alfalah GHP Islamic Prosperity Planning Fund

Fund: Not Yet Rated

AMC Rating: "AM2++" by PACRA 31-Aug-23

Investment Objective

Alfalah GHP Islamic Prosperity Planning Fund is an Open-ended Shariah Complaint Fund of Funds Scheme that aims to generate returns on investment as per the respective Allocation Plan by investing in Shariah complaint Mutual funds in line with the risk tolerance of the investor.

Basic Information		Investment Committee	
Category: Shariah Fund of Funds Scheme Fund Type: Open Ended Benchmark: AGIPPF-BAP: Weighted Avg. of KMI30 index and avg. return on 6M deposit rate of 3 (three) A or above rated islamic bank as selected by MUFAP. On the basis of actual investments in underlying schemes. ****** 1AGIPPF-MAP, AAP2: Weighted Avg. of KMI30 index and avg. return on 6M deposit rate of 3 (three) A or above rated islamic bank as selected by MUFAP. based on actual	Risk Profile: Plan Specific Management Fee: 1.25%* Min. Initial Investment: PKR 500/- Min. Subseq. Investment: PKR 100/- Trustee: CDC Pakistan Limited Launch Date: June 09, 2016 AAP2 Launch Date: Nov 01, 2016 Par Value: 100 Auditor: EY Ford Rhodes Dealing Days: Monday - Friday	Khaldoon Bin Latif Ayub Khuhro Noman Soomro Shariq Mukhtar Hashmi Muddasir Ahmed Shaikh Mustafa Kamal Shams-ud-din Shah, CFA, FCCA Omar Mukhtar Salman Jawaid Anil Kumar	Chief Executive Officer Chief Investment Officer Chief Operating Officer Chief Compliance Officer Head of Equities Head of Fixed Income Head of Research Head of Risk Fund Manager Fixed Income Funds Jr. Fund Manager Equity Funds
proportion of investment in equity and income/ money market component made by the allocation plan. Pricing: Forward Day AGIPPF-BAP Front-end Load: 1.25% AGIPPF-MAP Front-end Load: 2.5% AGIPPF-AAP 2 Front-end Load: 2.5%	Listing: Pakistan Stock Exchange Cut-off Time: 9:00 am - 4:00 pm Leverage: Nil AGIPPF-BAP Back-end Load: 0% 1AGIPPF-MAP Back-end Load: 0% AGIPPF-AAP 2 Back-end Load: 0%	Risk Profile: AGIPPF-BAP AGIPPF-MAP AGIPPF-AAP 2	Medium Medium High

		AGIPPT-AAP 2 Dack-eilu Loau: 0%			
lfalah GHP Islamic Balance	d Allocation Plan (Hold	ings as % of Total Assets)	Alfalah GHP Islamic Balanced Alloc	cation Plan	
	Holdi	<u> </u>	Fund Size (PkR mn; as on Sep 30, 20		166.02
	August	September	NAV (PkR):		106.7245
ash	0.88%	0.87%	Total Expense Ratio(YTD)**		0.49%
quity	13.17%	13.41%	Total Expense Ratio(Month)		0.54%
ncome	48.54%	48.46%	<u>Performance</u>	ВМ	AGIBAP
oney Market	34.24%	34.16%	Since Inception Return*****	4.57%	4.12%
thers	3.16%	3.10%	YTD	2.89%	5.51%
otal	100.00%	100.00%	Month	1.02%	1.93%
Alfalah GHP Islamic Modera	ate Allocation Plan (Hol	dings as % of Total Assets)	Alfalah GHP Islamic Moderate Allo	cation Plan	
			Fund Size (PkR mn; as on Sep 30, 20	23):	75.82
	Holdi	ngs	NAV (PkR):		109.7039
	August	September	Total Expense Ratio(YTD)***		2.10%
ash	2.43%	2.38%	Total Expense Ratio(Month)		0.49%
quity	20.94%	21.28%	<u>Performance</u>	ВМ	AGIMAP
icome	48.50%	48.34%	Since Inception Return*****	4.70%	8.21%
oney Market	26.74%	26.64%	YTD	1.89%	5.19%
thers	1.38%	1.35%	Month	1.11%	1.69%
otal	100.00%	100.00%			
falah GHP Islamic Active A	Illocation Plan 2 (Holdir	ngs as % of Total Assets)	Alfalah GHP Islamic Active Allocati	on Plan 2	
	Holdi		Fund Size (PkR mn; as on Sep 30, 20	23):	79.60
	August	September	NAV (PkR):		95.0795
ash	2.59%	2.53%	Total Expense Ratio(YTD)****		0.97%
quity	45.41%	45.93%	Total Expense Ratio(Month)		0.97%
ncome	8.80%	8.73%	<u>Performance</u>	ВМ	AGIAAP2

Income Money Market Others Total	_	8.80% 41.25% 1.94% 100.00%	8.73% 40.90% 1.91% 100.00%		Performance Since Inception Return**** YTD Month				BM 2.56% 2.70% 1.75%	1	3.93% 4.71% 2.56%		
Details of Non-Compl	liant Investmen	ts			Value before		Provisionin	o a	Value after		% Gross		% Net
Plan Name	F	und Name	Туре		Provisioning		Held, if an	_	Provisioning		Assets		Assets
Alfalah GHP Islamic B	Balanced Allocat	tion Plan (Mon	thly Returns))									
	Sep-22	Oct-22	Nov-22	Dec-22	Jan-23	Feb-23	Mar-23	Apr-23	May-23	Jun-23	Jul-23	Aug-23	Sep-23
AGIBAP	0.53%	1.16%	0.77%	0.43%	0.99%	0.84%	1.24%	1.58%	1.22%	1.28%	3.09%	0.41%	1.93%
ВМ	0.03%	0.67%	0.73%	-0.07%	0.77%	0.38%	0.61%	0.93%	0.37%	0.40%	2.20%	-0.33%	1.02%
lfalah GHP Islamic N	Moderate Alloca	tion Plan (Mor	nthly Returns	5)									
	Sep-22	Oct-22	Nov-22	Dec-22	Jan-23	Feb-23	Mar-23	Apr-23	May-23	Jun-23	Jul-23	Aug-23	Sep-23
AGIMAP	0.50%	1.23%	0.80%	0.32%	1.01%	0.83%	1.52%	1.44%	1.17%	1.27%	3.44%	0.00%	1.69%
ВМ	-0.01%	0.73%	0.78%	-0.20%	0.84%	0.37%	0.65%	1.06%	0.34%	0.39%	2.16%	-1.37%	1.11%
Alfalah GHP Islamic A	Active Allocation	n Plan 2 (M <u>ont</u>	hly Returns)										
	Sep-22	Oct-22	Nov-22	Dec-22	Jan-23	Feb-23	Mar-23	Apr-23	May-23	Jun-23	Jul-23	Aug-23	Sep-23
AGIAAP2	0.12%	1.36%	0.92%	-0.87%	0.80%	0.58%	1.12%	1.90%	0.82%	0.86%	5.20%	-2.95%	2.56%
ВМ	-0.31%	1.06%	1.18%	-1.09%	0.98%	0.21%	0.66%	1.44%	0.11%	0.28%	4.20%	-3.13%	1.75%

Dispute Resolution/Complaint Handling

does not include the cost incurred directly by an investor in the form of sales load etc.

Investors may lodge their complaints to our Investor Services Department through any of the following options where our dedicated staff is available to provide assistance: Call us at (+92-21) 111 090 090, Email us at complaint@alfalahamc.com, Contact us at 0300-0707417 or submit through our website https://www.alfalahamc.com/complain. In case your concerns are not settled or resolved, you may lodge your complaint with SECP at the link https://sdms.secp.gov.pk/. Please note that SECP will entertain only those complaints which were at first directly requested to be redressed by us and were not resolved as per investor satisfaction.

Disclaimer

This publication is for informational purposes only and nothing herein should be construed as a solicitation, recommendation or an offer to buy or sell any fund. All investments in mutual funds are subject to market risks. The NAV based prices of units and any dividends/returns/profit lock in thereon are dependent on forces and factors affecting the capital markets. Past performance is not necessarily indicative of future results. Capital Preservation only applies to the unit holders who hold their investments until maturity date. All returns are calculated assuming reinvested dividends. Please read the Offering Document to understand the investment policies and risks involved. Performance data



Alfalah GHP Islamic Prosperity Planning Fund

(Alfalah Islamic Capital Preservation Plans)

Fund: Not Yet Rated

AMC Rating: "AM2++" by PACRA 31-Aug-23

The objective of the plan is to to earn a potentially high return through dynamic asset allocation between Islamic Equity Scheme and Islamic Income Scheme based Collective Investment Schemes (CIS) using CPPI methodology, while providing Capital Preservation of the Initial Investment Value at maturity of the plan based on the Fund Manager's outlook on the assets classes.

Category: Shariah Fund of Funds Scheme - CPPI

Fund Type: Open Ended

Benchmark:

AGIPPF - CPF4: Weighted average return of KMI 30 index and 6months deposit rate of 3 (Three) A or above rated Islamic Banks/Islamic Banking Window of scheduled commercial banks as selected by MUFAP, based on actual proportion of investment in islamic equity and/ or islamic income schemes made by the allocation plan.

Load: 2.50% , 0.00% (Front & Back end) Cut-off Time: 9:00 am - 4:00 pm Management Fee: 1.25%*

Min. Initial Investment: PKR 10,000/-Trustee: CDC Pakistan Limited Launch Date:

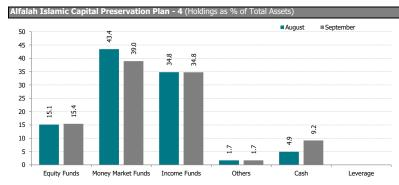
AGIPPF - CPF4: Jul 13, 2018 Par Value: PKR 100/ Auditor EY Ford Rhodes Dealing Days: Monday - Friday Listing: Pakistan Stock Exchange

Pricing: Forward Day Leverage: Nil

Khaldoon Bin Latif Chief Executive Officer **Avub Khuhro Chief Investment Officer** Noman Soomro Chief Operating Officer Shariq Mukhtar Hashmi **Chief Compliance Officer Muddasir Ahmed Shaikh Head of Equities** Mustafa Kamal **Head of Fixed Income** Shams-ud-din Shah, CFA, FCCA Head of Research Omar Mukhtar Head of Risk

Salman Jawaid Fund Manager Fixed Income Funds **Anil Kumar** Jr. Fund Manager Equity Funds

Risk Profile: Medium



Alfalah Islamic Capital Preservation Plan - 4		
Fund Size (PkR mn; as on Sep 30, 2023):	·	16.74
NAV (PkR):		106.4137
Total Expense Ratio(YTD)*****		0.01%
Total Expense Ratio(Month)		0.01%
Fund Performance	ВМ	AGICPP-4
Since Inception Return	2.65%	6.71%
YTD	2.72%	5.86%
Month	0.84%	1.98%
Asset Allocation (as % of Total Assets)	August	September
Equity	15.13%	15.41%
Money Market	43.44%	38.96%
Income	34.80%	34.76%
Cash	4.92%	9.17%
Others	1.70%	1.70%
Total	100.00%	100.00%

Details of Non-Compliant Investments						
		Value before	Provisioning	Value after	% Gross	% Net
Name	Туре	Provisioning	Held, if any	Provisioning	Assets	Assets

Alfalah GHP 1	Alfalah GHP Islamic Capital Preservation 4 (Monthly Returns)												
													Sep-23
AGICPP-4	0.75%	1.12%	0.71%	-0.05%	0.85%	0.73%	0.86%	2.23%	1.03%	1.17%	3.84%	-0.03%	1.98%
BM	0.19%	0.59%	0.39%	-0.47%	0.88%	0.30%	0.69%	1.43%	0.26%	0.47%	2.70%	-0.81%	0.84%

Investors may lodge their complaints to our Investor Services Department through any of the following options where our dedicated staff is available to provide assistance: Call us at (+92-21) 111 090 090, Email us at complaint@alfalahamc.com, Contact us at 0300-0707417 or submit through our website https://www.alfalahamc.com/complain. In case your concerns are not settled or resolved, you may lodge your complaint with SECP at the link https://sdms.secp.gov.pk/. Please note that SECP will entertain only those complaints which were at first directly requested to be redressed by us and were not resolved as per investor satisfaction.

This publication is for informational purposes only and nothing herein should be construed as a solicitation, recommendation or an offer to buy or sell any fund. All investments in mutual funds are subject to market risks. The NAV based prices of units and any dividends/returns/profit lock in thereon are dependent on forces and factors affecting the capital markets. Past performance is not necessarily indicative of future results. Capital Preservation only applies to the unit holders who hold their investments until maturity date. All returns are calculated assuming reinvested dividends. Please read the Offering Document to understand the investment policies and risks involved. Performance data does not include the cost incurred directly by an investor in the form



^{*} Not Applicable, if invested in funds managed by AGIML

^{**}BAP: This include 0.0830% representing government levy and SECP Fee

^{***}MAP: This include 0.0480% representing government levy and SECP Fee ****AAP 2: This include 0.0294% representing government levy and SECP Fee

^{*****}AICPP 4: This include 0.0315% representing government levy and SECP Fee

^{*****} Since Inception return is calculated on Compounded Annual Growth Rate (CAGR)

Alfalah GHP Islamic Pension Fund

Fund: Not Yet Rated

AMC: "AM2++" by PACRA 31-Aug-23

The objective of introducing Alfalah GHP Islamic Pension Fund is to provide individuals with a portable, individualized, Shariah Compliant, funded (based on defined contribution) and flexible pension scheme which is managed by professional investment manager to assist them to plan and provide for their retirement. The design of the scheme emparticipants to decide how much to invest in their pensions, and how to invest it, as well as to continue investing in their pension accounts even if they change jobs.

Category: Voluntary Islamic Pension Fund Scheme Fund Type: Open Ended Launch Date: January 02, 2017 Min. Initial Investment: PKR 500/

Trustee: CDC Pakistan Limited
Auditor: A. F. Ferguson & CO, Chartered Accountants

Cut-off Time: 9:00 am - 4:00 pm

Khaldoon Bin Latif Dealing Days: Monday - Friday

Ayub Khuhro Noman Soom Par Value: 100 Pricing Mechanism: Forward Frontend load: 3% Backend load: Nil

Management Fee: Upto 1.25%**

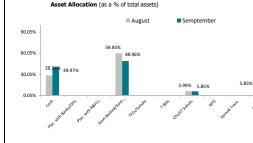
Chief Investment Officer Chief Operating Officer Chief Compliance Officer Shariq Mukhtar Hashmi Muddasir Ahmed Shaikh **Head of Equities** Head of Fixed Inco Head of Research Head of Risk Mustafa Kamal Shams-ud-din Shah, CFA, FCCA Omar Mukhtar


Fund Manager Fixed Income Funds
Jr. Fund Manager Equity Funds Salman Jawaid

Chief Executive Officer

Top Ten Holdings (as a % of total assets) Sector Allocation (as a % of total assets) Asset Allocation (as a % of total assets) The Hub Power Company Limited Meezan Bank Limited 9.57% Oil & Gas Exploration Companies 20.98% 7.59% 0.55% Fertilizer 11.69% Pakistan Petroleum Limited 7.21% Cement 11.18% Engro Corporation Limited Power Generation & Distribution 9.80% Oil & Gas Development Company Limited 6.89% Commercial Banks 8.48% Mari Petroleum Company Limited 6.88% 26.73% Lucky Cement Limited 5.90% Engro Fertilizers Limited 4.75% Pakistan State Oil Company Limited Fund Size (PKR Mn.) NAV Systems Limited 3.34% 90.3123 Year To Date Return Since Inception Return 9.88% -1.50% ■ Bank Balance ■ Equity Investment ■ Others Expense Ratio(YTD)*** 2.01% Expense Ratio(Month) 1.92% Alfalah GHP Islamic Pension - Debt Sub Fund alah GHP Islamic Pension - Money Market Sub Fund









		Value before	Provisioning	Value after	% Gross	% Net
Name	Туре	Provisioning	Held, if any	Provisioning	Assets	Assets

Alfalah GHP Islamic Pension Debt Sub Fund - Details of Non-Compliant Investments												
		Value before	Provisioning	Value after	% Gross	% Net						
Name	Туре	Provisioning	Held, if any	Provisioning	Assets	Assets						

Alfalah GHP Isla	amic Pension M	oney Market	Sub Fund - I	Details of Non-	Compliant Inves	tments							
					Value before		Provisioning	9	Value after		% Gross		% Net
Name			Type		Provisioning		Held, if any	•	Provisioning		Assets		Assets
	Sep-22	Oct-22	Nov-22	Dec-22	Jan-23	Feb-23	Mar-23	Apr-23	May-23	Jun-23	Jul-23	Aug-23	Sep-23
AGIPESF	-4.49%	1.49%	3.10%	-3.52%	0.23%	0.01%	0.81%	3.80%	-1.60%	-1.05%	14.03%	-7.27%	3.91%
	Sep-22	Oct-22	Nov-22	Dec-22	Jan-23	Feb-23	Mar-23	Apr-23	May-23	Jun-23	Jul-23	Aug-23	Sep-23
AGIPDSF	10.09%	10.21%	7.99%	10.54%	12.05%	1.64%	11.67%	14.60%	12.20%	16.45%	16.56%	16.48%	16.25%
	Sep-22	Oct-22	Nov-22	Dec-22	Jan-23	Feb-23	Mar-23	Apr-23	May-23	Jun-23	Jul-23	Aug-23	Sep-23
AGIPMMSF	11.20%	10.44%	10.09%	12.77%	12.71%	13.11%	14.48%	16.69%	17.16%	19.57%	18.82%	18.56%	21.44%

Investors may lodge their complaints to our Investor Services Department through any of the following options where our dedicated staff is available to provide assistance: Call us at (+92-21) 111 090 090, Email us at complaint@alfalahamc.com, Contact us at 0300-0707417 or submit through our website https://www.alfalahamc.com/complain. In case your concerns are not settled or resolved, you may lodge your complaint with SECP at the link https://smms.secp.gov.pk/. Please note that SECP will entertain only those complaints which were at first directly requested to be redressed by us and were not resolved as per investor satisfaction.

N

This publication is for informational purposes only and nothing herein should be construed as a solicitation, recommendation or an offer to buy or sell any fund. All investments in Voluntary Pension Schemes are subject to market risks. The NAV based prices of units and any dividends/returns thereon are dependant on forces and factors affecting the financial markets. These may go up or down based on market conditions. Past performance is not necessarily indicative of future results. Performance data does not include the cost incurred directly by an investor in the form of sales load etc.

- * Since Inception return is calculated on Compounded Annual Growth Rate (CAGR).

 **AGIPF Mgt Fee has been revised from Aug 24, 2022 through 2nd supplemental OD

 **Actual Management fee charged: 0.75% of net assets for Debt and Money market sub funds, 1.25% of net assets for Equity sub fund

 **AGIPESF: This includes 0.10487% representing government levy and SECP Fee

 ****AGIPMSF: This includes 0.0048% representing government levy and SECP Fee



Alfalah GHP Islamic Prosperity Planning Fund 2

(Alfalah Islamic Capital Preservation Plan 6)

Fund: Not Yet Rated

AMC Rating: "AM2++" by PACRA 31-Aug-23

Investment Objective

The objective of the plan is to to earn a potentially high return through dynamic asset allocation between Islamic Equity Scheme, Islamic Money Market scheme and Islamic Income Scheme based Collective Investment Schemes (CIS) using CPPI methodology and cash & near cash instruments, while providing Capital Preservation of the Initial Investment Value at maturity of the plan based on the Fund Manager's outlook on the assets classes.

Basic Information

Category: Shariah Fund of Funds Scheme - CPPI

Fund Type: Open Ended

Benchmark:

AGIPPF - CPF6: Weighted average return of KMI 30 index and 6-months deposit rate of 3 (Three) A or above rated Islamic Banks/Islamic Banking AGIPPF - CPF6: Mar 14, 2022 Window of scheduled commercial banks as selected by MUFAP, based on Par Value: PKR 100/actual proportion of investment in islamic equity and/ or islamic income schemes made by the allocation plan.

Load: 1.50%, 0.00% (Front & Back end) Cut-off Time: 9:00 am - 4:00 pm

IPPF-2 AKTIP 7

Combination of performance benchmarks of Investments in underlying schemes and/or cash component on the basis of actual proportion of investments by the Plan in such underlying scheme and cash component. *for Cash Component, average deposit rate of three (3)-AA rated scheduled Banks as selected by MUFAP to be used.

Load: Up to 3%, Up to 1.5% for online transactions

Cut-off Time: 9:00 am - 4:00 pm

Management Fee: 1.25%* Min. Initial Investment: PKR 10,000/-Trustee: CDC Pakistan Limited Launch Date:

Auditor: A.F Ferguson & Co. Pakistan **Dealing Days:** Monday - Friday Listing: Pakistan Stock Exchange

Pricing: Forward Day Leverage: Nil

Management Fee: 1.25%* Min. Initial Investment: PKR 10,000/-Trustee: CDC Pakistan Limited

Launch Date:

AGIPPF - CPF6: Mar 14, 2022 IPPF-2 AKTIP 7: 21 August, 2023 Par Value: PKR 100/-

Auditor: A.F Ferguson & Co. Pakistan **Dealing Days:** Monday - Friday Listing: Pakistan Stock Exchange

Pricing: Forward Day Leverage: Nil

Investment Committee

Khaldoon Bin Latif Chief Executive Officer Chief Investment Officer Ayub Khuhro Noman Soomro Chief Operating Officer Shariq Mukhtar Hashmi **Chief Compliance Officer Muddasir Ahmed Shaikh Head of Equities Head of Fixed Income Mustafa Kamal** Shams-ud-din Shah, CFA, FCCA **Head of Research Omar Mukhtar Head of Risk**

Salman Jawaid Fund Manager Fixed Income Funds Anil Kumar Jr. Fund Manager Equity Funds

Value after

Provisioning

-0.03%

-0.01%

Risk Profile:

Capital Preservation Plan - 6 Medium Alfalah K Trade Islamic Plan 7 Low

Alfalah Islamic Capital Pı	eservation Plan - 6 (Hol	dings as % of Total Assets)	Alfalah Islamic Capital Preservation Plan -	6	
	August	September	Fund Size (PkR mn; as on Sep 30, 2023):		176.74
Equity	18.00%	18.58%	NAV (PkR):		104.2810
Money Market	80.35%	79.90%	Total Expense Ratio(YTD)**		1.15%
Income	0.00%	0.00%	Total Expense Ratio(Month)		1.86%
Others	1.53%	0.31%	Multiplier range		0.09-0.79
Total	100.0%	100.00%	<u>Performance</u>	ВМ	AGCPF 4
			Since Inception Return***	3.15%	13.11%
			YTD	-0.53%	3.64%
			Month	0.67%	1.90%
Alfalah K Trade Islamic P	lan 7 (Holdings as % of To	otal Assets)	Alfalah K Trade Islamic Plan 7		
	July	August	Fund Size (PkR mn; as on Sep 30, 2023):		110.56
Equity	0.00%	0.00%	NAV (PkR):		100.51
Money Market	0.00%	100.00%	Total Expense Ratio(YTD)**		0.40%
Income	0.00%	0.00%	Total Expense Ratio(Month)		0.18%
Cash	0.00%	0.00%			
Others	0.00%	0.00%	<u>Performance</u>	ВМ	AKTIP 7
Total	0.00%	100.00%	Since Inception Return***	8.77%	19.82%
				0 ==0/	
			YTD	8.77%	19.82%

Alfalah GHP Isla	amic Capital Pres	servation 6 (Montl	nly Returns)										
	Sep-22	Oct-22	Nov-22	Dec-22		Feb-23	Mar-23	Apr-23	May-23			Aug-23	Sep-23
AICPP-6	1.08%	1.08%	0.84%	0.51%	0.89%	0.92%	1.24%	1.34%	1.61%	1.48%	1.88%	-0.17%	1.90%

0.50%

Value before

Provisioning

0.59%

Provisioning

Held, if an

0.58%

0.43%

Alfalah K Trade I	slamic Plan 7 (Monthly Returns)											
	Sep-22	Oct-22	Nov-22	Dec-22		Feb-23	Mar-23	Apr-23	May-23			Aug-23	Sep-23
IPPF-2 AKTIP 7	-	-	-	-	-	-	-	-	-	-	-	18.69%	20.09%
BM	-	-	-	-	-	-	-	-	-	-	-	8.54%	8.99%

Dispute Resolution/Complaint Handling

0.41%

Details of Non-Compliant Investments

Investors may lodge their complaints to our Investor Services Department through any of the following options where our dedicated staff is available to provide assistance: Call us at (+92-21) 111 090 090, Email us at complaint@alfalahamc.com, Contact us at 0300-0707417 or submit through our website https://www.alfalahamc.com/complain. In case your concerns are not settled or resolved, you may lodge your complaint with SECP at the link https://sdms.secp.gov.pk/. Please note that SECP will entertain only those complaints which were at first directly requested to be redressed by us and were not resolved as per investor satisfaction..

Disclaimer

Name

BM

This publication is for informational purposes only and nothing herein should be construed as a solicitation, recommendation or an offer to buy or sell any fund. All investments in mutual funds are subject to market risks. The NAV based prices of units and any dividends/returns/profit lock in thereon are dependent on forces and factors affecting the capital markets. Past performance is not necessarily indicative of future results. Capital Preservation only applies to the unit holders who hold their investments until maturity date. All returns are calculated assuming reinvested dividends. Please read the Offering Document to understand the investment policies and risks involved. Performance data does not include the cost incurred directly by an investor in the form of sales load etc.

0.48%

0.36%

0.00%



% Gross

Assets

0.282%

-1.47%

% Net

Assets

0.67%

^{*} Not Applicable, if invested in funds managed by AGIML

^{**}AICPP 6: This includes 0.0291% representing government levy and SECP Fee

^{**}AICPP 7: This includes 0.0339% representing government levy and SECP Fee

^{***} Since Inception return is calculated on Compounded Annual Growth Rate (CAGR)

Alfalah Islamic Sovereign plan-1

Fund Stability Rating: "AA-(f)" by PACRA 13-Apr-23 AMC Rating: "AM2++" by PACRA 31-Aug-23

Investment Objective

The investment objective of Alfalah GHP Islamic Income Fund (AGIIF) is to minimize risk, construct a liquid portfolio of shariah approved fixed income investments and provide competitive returns to the Unit Holders. The management team shall ensure the active implementation of prudent investment practices, the highest professional standards and compliance with applicable laws.

Basic Information

Category: Islamic Income Scheme Fund Type: Open Ended

Benchmark: Six (6) months PKISRV Rate Min. Initial Investment: PKR 500/-**Launch Date:** September 26, 2023

Par Value: PKR 100 **Pricing:** Forward Day Sales Load: 3.00% Risk Profile: Medium

Historical Performance (%)

Management Fee*** Accrued remuneration equal to an amount not more than 2% of average Annual Net Assets within allowed expense ratio

Min. Subseq. Investment: PKR 100/-Auditor: EY Ford Rhodes **Listing:** Pakistan Stock Exchange

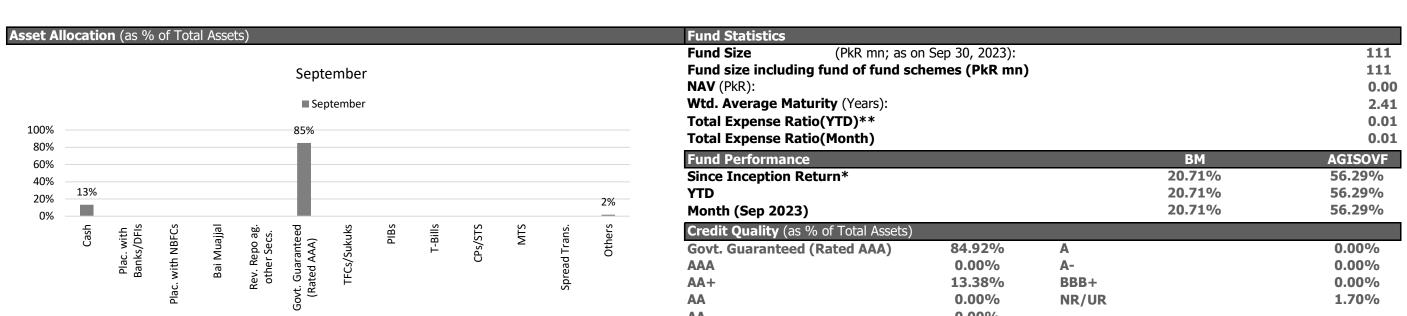
Dealing Days: Monday - Friday Cut-off Time: 9:00 am - 4:00 pm

Leverage: Nil

Investment Committee

Khaldoon Bin Latif Chief Executive Officer Ayub Khuhro Chief Investment Officer Faisal Ali Khan Chief Financial Officer Shariq Mukhtar Hashmi Chief Compliance Officer Muddasir Ahmed Shaikh Head of Equities Mustafa Kamal Head of Fixed Income Shams-ud-din Shah, CFA, FCCA Head of Research **Omar Mukhtar Head of Risk**

Fund Manager Fixed Income Funds Salman Jawaid Jr. Fund Manager Equity Funds Anil Kumar, CFA



AA

AA-

0.00% TFC/Sukuk Holdings (% of Total Assets)

0.00%

0.00%

NR/UR

Details of No	Details of Non-Compliant Investments***													
Name			Туре				Provisioning Held, if any		Value after Provisioning		% Gross Assets		% Net Assets	
Monthly Ret														
	Sep-22	Oct-22	Nov-22	Dec-22	Jan-23	Feb-23	Mar-23	Apr-23	May-23	Jun-23	Jul-23	Aug-23	Sep-23	
AISF	-	-	-	-	-	-	-	-	-	-	-	-	56.29%	
BM		-	-	-	-		-	-		-	-		20.71%	

Dispute Resolution/Complaint Handling "Investors may lodge their complaints to our Investor Services Department through any of the following options where our dedicated staff is available to provide assistance: Call us at (+92-21) 111 090 090, Email us at complaint@alfalahamc.com, Contact us at 0300-0707417 or submit through our website https://www.alfalahamc.com/complain. In case your concerns are not settled or resolved, you may lodge your complaint with SECP at the link https://sdms.secp.gov.pk/. Please note that SECP will entertain only those complaints which were at first directly requested to be redressed by us and were not resolved as per investor satisfaction."

Disclaimer

This publication is for informational purposes only and nothing herein should be construed as a solicitation, recommendation or an offer to buy or sell any fund. All investments in mutual funds are subject to market risks. Past performance is not necessarily indicative of future results. Please read the Offering Document to understand the investment policies and risks involved. All returns are calculated assuming reinvested dividends. Performance data does not include the cost incurred directly by an investor in the form of sales load etc.



1.70%

^{*} Since Inception return is calculated on Compound Annual Growth Rate (CAGR)

^{**} This include 0.0847% representing government levy and SECP Fee.

^{***}Actual Management fee charged: 0.66% of net assets



Alfalah Asset Management Limited (formerly Alfalah GHP Investment Management Limited)

Islamic Chamber of Commerce, Industry & Agriculture Building, 2_{nd} Floor, ST-2/A, Block 9, KDA Scheme 5, Cliftion, Karachi. UAN: +92 (21) 111 090 090 Fax: +92 (21) 35306752 www.alfalahghp.com